Freestanding **Tub Drain**



Fast

Eliminates 'stub ups' – simple, rough-in installation

Universal

Can be used with center and offset tub outlets Choose brass or polypro tailpieces (provided)

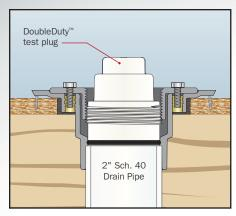
Compact

Fits inside tight spaces or joist cavities - perfect for new or remodel applications

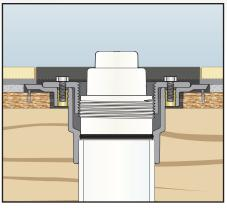
> Tub drains provide an easy way to connect the outlet of a freestanding tub to the drainage system through the subfloor



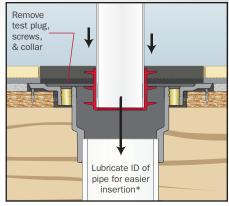
Supply Drainage Support Specialties



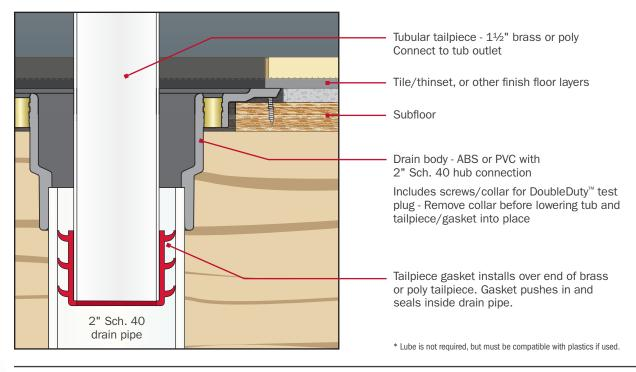
Set drain body and fasten to sub floor. Connect drain pipe and test using the DoubleDuty™ test plug (included).



Install tile/flooring as desired. The test plug can remain in place to protect drain line from construction debris.



Attach gasket and connect tailpiece to the tub outlet. Align with drain body and lower tub into place. The gasket pushes in to seal inside the 2" drain pipe







>>> Buying Information			
ITEM NO.	DESCRIPTION	MIN. QTY.	CASE QTY.
TUB DRAIN KIT			
819-2A	ABS Freestanding Tub Drain Kit - includes drain body, test plug, brass/poly tailpiece, and tailpiece gasket	6	6
819-2P	PVC Freestanding Tub Drain Kit - includes drain body, test plug, brass/poly tailpiece, and tailpiece gasket	6	6

www.siouxchief.com #LT2-FSTDRAIN

